




Spring Officer Elections 2023

Manifesto Guidance Session









Today's Session

- How to Stand Out
- Being Innovative
- SMART Objectives
- How to Campaign
- Your Team
- How to Submit Your Manifesto
- Tools
- Key Dates





Standing Out

- Voter turnout will be higher if candidates have different views
- Easier to campaign if you have your own unique brand
- Colour schemes, themes, acronyms etc.
- Extend this to your campaigning!
- Talk about <u>yourself</u> and <u>your points</u>, not other candidates





Meet Duck McDucky!!!

Improving bird life on campus

More seeded bread in the bread oven

More education on the differing species of birds







Activity

In pairs, discuss:

 What might his manifesto points may be, how would he best phrase them?












Activity

In small groups, discuss how:

Imagine you are Duck McDucky, think of how you might visually present your manifesto, what colours would you use? What other tools might you use to create a personal brand?







Being Innovative

- Manifesto points to stand out (Only campaigning for 1 year though!)
- Balance between manifesto points for change and for votes
- Try and find points you think other candidates won't have (speak outside of your bubble!)
- Think about ordering of points in the manifesto
- Specific points for your role vs wider points
- More than 5 points can be too much





SMART

- SPECIFIC goals / promises / priorities
- MEASURABLE progress that students will be able to follow
- ACHIEVABLE within the organization and the bounds of reality
- RELEVANT to students and our representation of them
- TIMELY to be completed within your term



SMARTOBJECTIVES



Specific goal	
Measure progress	
Achievability	
Relevance	
Time	warwick make your marks



Activity

 Using SMART objectives, in pairs plan an objective for the case study below

Duck McDucky has nominated himself for VP Societies. They want to bring fun and pond-sitivty to the forefront of university societies. Using SMART objectives, plan out a few objectives Duck may have.







Being Organised!

- Make sure your manifesto is clear and easy to read
- How will you ensure your points are tracked and achievable?
- Think about communication in person
- Summarise your points quickly





Being Accessible

- Plain Text
- Alt Text
- Colour Schemes (https://contrastchecker.com/)
- Accessible Campaigning
- Be seen as the candidate who goes a little further
- Inclusivity in manifesto pledges





How to Campaign

- Posters
- Hall Touring
- Social Media
- Question Time
- Activity on Campus
- Relate to your manifesto points!
- No endorsements!









Your Team and their Roles

- Make sure Team members are representative of your campaign and manifesto points
- Ensure all team members are registered if you are using a team (Google Form on the candidate guide found here https://www.warwicksu.com/pageassets/student-voice/elections/rules-guidance/Spring-Elections-2022-candidate-guide.pdf)





How to Submit Your Manifesto

- First check you have successfully nominated yourself
- Then, ensure you have uploaded a profile picture of yourself

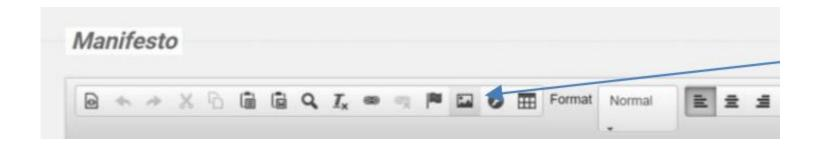
Profile Picture		
ur profile picture will appear on the Co	andidate List and your manifesto page.	
Choose File No file chosen	Upload	
	~~	5
		SUE
	m	ARKO





How to Submit Your Manifesto

Now you will be able to upload a manifesto by clicking this box





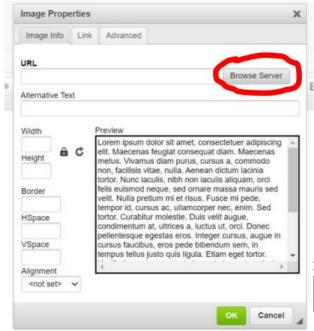


How to Submit Your Manifesto

 If your manifesto is an image, it can be uploaded onto the website by clicking 'Browse Server'

 If the picture is a bit stretched, go to advanced and under style input the following 'object: fit-contain' – in order to keep your picture from

being too stretched.








Example Structure

- Your name, profile picture, and a slogan if you choose to use one
- Your background and why you are running
- Your top priorities and why
- How you will tackle these priorities
- Links to your social media
- Plain Text manifesto







Tools

- Canva
- Paint.net
- Photoshop
- Publisher









Key Dates

- Nominations close on Tuesday 7th February 2023
- Deadline for uploading manifestos is 5pm on Tuesday 7th February 2023
- Question Time is on Thursday 17th February 2023
- Voting runs from Monday 27th February through to Friday 3rd March
- Results will begin to be announced from 8pm that night





Any questions?

